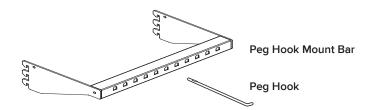

Fresh-Fit® Thin Profile Shelving System – Peg Hook Mount Bar

Installation Instructions






1 Place brackets of 12" W Mount Bar into Fresh-Fit® Grid Assembly.



2 Turn peg hook sideways (so bend at front end of hook points left or right) and insert peg fully through both front slot and rear hole.



3 Turn peg hook back upright (so bend at front end points upward).



4 Space peg hooks out as desired.

20190311

